Journal of Psychology and Behavior Studies

ISSN: 2753-2364 DOI: 10.32996/jpbs

Journal Homepage: www.al-kindipublisher.com/index.php/jpbs



| RESEARCH ARTICLE

The Influence of Workplace Spirituality on the Performance of Lecturers and Employees at Universitas Pelita Bangsa Cikarang, Indonesia

Inayah Wibawanti¹, Veronika Simamora², Andreas Elva Widiatmoko³, Arneliza⁴ ✓ and Rudy Sutadi⁵

- ¹Lecturer, Doctoral Program, Faculty of Psychology, Persada Indonesia University, Jakarta, Indonesia
- ²³Magister Program, Faculty of Psychology, Persada Indonesia University, Jakarta, Indonesia

Corresponding Author: Arneliza, E-mail: arneliza@kid-aba.com

ABSTRACT

A person's spirituality at work may be described as their understanding and practice of religious beliefs in a manner conducive to and consistent with the job. This allows them to excel professionally while also cultivating healthy relationships with colleagues. Since the university is a gathering place for students and teachers to share knowledge, university employees also play an important role in helping students. If the University's staff and lecturers are to carry out their duties effectively, raise the bar for classroom teaching, and attend to the needs of their students, it is essential that they operate in an atmosphere that is more spiritual. This study aims to investigate the effect of spirituality on productivity in the workplace. In order to measure spirituality at work and job performance, this quantitative research surveyed 100 workers. We analyzed the collected data using SPSS for basic regression. The findings showed a computed t-value of 5.859 at a 0.001 level of significance. Considering that the computed t-value (5.859>1.196) is more than the table t-value and the significance threshold is less than 0.05 (0.001<0.05), it may be concluded that spirituality in the workplace significantly impacts performance. This research contributes to the expanding literature on academic human resource management by illuminating the relationship between spirituality at work and productivity in higher education. The study has practical implications for leaders and managers at other institutions. By creating a more spiritual work environment, students' learning is enhanced because of the increased awareness and support for spirituality in the workplace.

KEYWORDS

Workplace spirituality, Employee performance, Lecturers, campus, Learning and Teaching.

ARTICLE INFORMATION

ACCEPTED: 02 April 2024 **PUBLISHED:** 23 April 2024 **DOI:** 10.32996/jpbs.2024.4.1.8

1. Introduction

Universities with all kinds of complexity are obliged to encourage the performance of lecturers and employees to be good and produce quality graduates who will apply to community life later. This is as has been extensively researched by (Amankwaah, 2023 Annan-Prah et al., 2023 Ardiansyah et al., 2021; Baumann, 2022; Brouwer et al., 2022; Herlina et al., 2020; Muhammad et al., 2020; Nisa, 2018; Soliman et al., 2021; Tahseen et al., 2022). That's why the quality of the university must continue to be improved in order to maintain the quality of its graduates.

It is not only the university lecturers and employees within the university that play a very important role in maintaining the smooth learning and teaching process. In an era of increasingly complex and dynamic education, their performance is a crucial factor in creating a productive and quality academic environment. The accomplishments and sustainability of the organization are greatly influenced by employee performance, which is dynamic (Abdelmegeed et al., 2023; Alefari et al., 2020; Paais & Pattiruhu, 2020;

Copyright: © 2024 the Author(s). This article is an open access article distributed under the terms and conditions of the Creative Commons Attribution (CC-BY) 4.0 license (https://creativecommons.org/licenses/by/4.0/). Published by Al-Kindi Centre for Research and Development, London, United Kingdom.

⁴⁵Doctoral, Doctoral Program, Faculty of Psychology, Persada Indonesia University, Jakarta, Indonesia

Sharma & Taneja, 2018). The good performance of lecturers and employees at the University has a positive impact on the delivery of material, student inspiration and guidance, quality research, and excellent service to students.

Task performance, contextual performance, and counterproductive behaviors are the three main dimensions of performance, according to Ramos-Villagrasa et al. (2019). Every company, including colleges, expects good and trustworthy performance from their employees. This has a positive impact on lecturers, employees, and students. Therefore, efforts continue to be made to encourage and improve the performance of lecturers and employees at the University. The development of the University is in line with the improvement of the performance of lecturers and employees.

However, not all lecturers realize the important role of their performance in creating a productive and quality academic environment. Inadequate lecturer performance negatively affects the quality of education. This is in line with research (Anggreni, 2023; Harsono, 2017; Mukminat, 2021; Paul & Pasaribu, 2022; Wahyudi, 2018). Likewise, the performance of administrative employees at the University has not been fully efficient and responsive in various support services needed by students, as in studies (Ekosiswoyo, 2015; Taman et al., 2013; Wahyudi, 2018). Even though this service is needed for students in the teaching and learning process, as conveyed in research (Ali et al., 2022; Asmawati et al., 2022; Borishade et al., 2021; Harb &; Eyupoglu, 2023; Lima et al., 2023; Saputra, 2016; Sari, 2014; Sina, 2020). This must be a concern for all universities so that the performance of lecturers and employees can be improved so that students get excellent service.

The work environment can affect employee performance. Good and positive environmental conditions can affect performance; this is in accordance with research from (Amrutha &; Geetha, 2021; Ashraf et al., 2019; Benraïss-Noailles &; Viot, 2021; Gullifor et al., 2023; Han et al., 2024; Sun et al., 2024; Tsai, 2023). One environmental factor that can affect employee performance is workplace spirituality, as reported in the study (Abdul Latiff, 2021; Arneliza et al., 2023; Belwalkar et al., 2018; Khusnah, 2020; Nururrosida, 2018; Rachman et al., 2019; Rathee &; Rajain, 2020; Sapra &; Mathur, 2020; Sutadi et al., 2024; Syarif &; Fadhli, 2023; Wijaya, 2018).

The term "workplace spirituality" was coined by Shreshta (2016) to describe a culture that prioritises fostering an environment where employees may transcend themselves through their work and find fulfillment in their lives via meaningful connections with coworkers. Increasing employee productivity and securing the long-term sustainability of companies, particularly educational institutions, will necessitate the concept of spirituality in the workplace. Although the concept of a distinctive workplace is still in its infancy, it has the potential to significantly improve productivity. (Astakoni et al., 2021; Sapra & Mathur, 2020) In today's modern era, serious attention is needed from organizations or companies in terms of workplace specificity, including universities. With the concept of workplace spirituality, employees get recognition that they have a life of spirituality at work.

However, the study of workplace spirituality that can affect employee performance is still very limited, especially within the University environment, in this case, lecturers and employees, so it is very important to conduct further research. This study is very important since university faculty and staff bear a great deal of responsibility for the quality of their students' education, and there is a dearth of literature on the effects of spirituality in the workplace on faculty and staff productivity. To close a significant knowledge vacuum, this study will examine the impact of spirituality in the workplace on the efficiency and effectiveness of university faculty and staff. The goal of instituting a spirituality program for faculty and staff at the university is to enhance their personal well-being, which in turn will help them better serve their students and generate more talented researchers.

This research will help shape and improve the performance of university lecturers and staff, which in turn will create excellent educational services for students by providing an in-depth understanding of the impact of workplace spirituality on their performance. Therefore, a deep understanding of the importance of workplace spirituality on the performance of lecturers and staff at the University is essential in optimizing University management to provide quality and sustainable education.

2. Literature Review

2.1 Employee Performance

Employee performance is part of achieving company goals with productivity, efficiency, work quality, competence, and contributions given. Good employee performance shows that these employees are able to provide adequate results and have a positive impact on the company or organization where they work. With good performance, employees and the company will continue to grow and develop.

There are several facets to an employee's performance, including the amount and quality of their work, their punctuality, their capacity to adapt, and their willingness to assist others (Tahiri et al., 2022). The three primary components of employee performance that are identified Ramos-Villagrasa et al. (2019) are task performance, contextual performance, and counterproductive behaviors. In order to keep and grow the business, continuous employee performance is essential. There is a strong correlation between employee performance and both the company's current and future success and viability (Alefari et al., 2020).

2.2 Spirituality in the Workplace

Workplace spirituality is how a person interprets and lives his religious values and then applies them to the workplace environment so that they can work well to improve performance and establish good relationships with others at work.

Shrestha (2016) Workplace spirituality defines workplace spirituality as an organizational value framework reflected in a culture that encourages employees to experience transcendental experiences through work processes so that they feel connected to others thoroughly and happily. According to Shrestha (2016), Mindfulness, transcendence, purposeful labor, and compassion are aspects of spirituality in the workplace.

When workers bring their spiritual, social, and cognitive selves to work every day, they are fostering a spiritual environment in the workplace. Employees' introspection is key to this process because it helps them see the importance of and make room for their own personal values and views. (Gatling et al., 2016).

3. Methodology

3.1 Study design

The quantitative approach was utilized in this investigation. Quantitative research relies on numerical and statistical data collection and analysis. Research techniques that follow the laws of science are known as quantitative research methods (Sugiyono, 2021). These methods are empirical, objective, quantifiable, methodical, and reproducible. This approach involves gathering data using research instruments and then analyzing it statistically to see if the hypotheses were correct. The study's methodology is as follows:

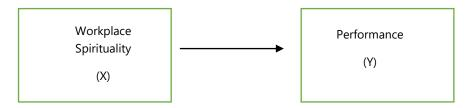


Figure 1. Research Design

3.1 Data Collection Techniques

Questions posed by the research participants served as the main data gathering tool in this study. After collecting participants' names and other identifying information, the questionnaire moves on to the segment that assesses the factors under investigation. This research employed the 22-item Workplace Spirituality Scale, created by Shrestha (2016), as a tool for measuring workplace spirituality factors. Regarding performance characteristics, the instrument utilized for measurement is the 18-item Individual Work Performance Questionnaire (IWPQ) created by Ramos-Villagrasa et al. (2019).

3.2 Sample

In this study, samples were taken from Pelita Bangsa University, located in Cikarang, West Java, Indonesia. The number of respondents involved in this study was as many as 100 people. The respondents covered various roles in the university environment, namely lecturers, administrative staff, cleaning staff, and security personnel, and their ages ranged between 22 and 68. Each of them is an important part of the context of our research. In order to maintain the confidentiality and privacy of respondents, all information provided through questionnaires is strictly guarded and only used for research purposes. The individual identity of respondents will remain anonymous, so there will be no disclosure of personal information that harms them. The characteristics of respondents or demographic information are as follows:

Table 1. Demographic Information of Respondents

Characteristics of Respondents		Number of Samples (n)	Percentage (%)
Gender	Male	54	54%
Gender	Woman	46	46%
Tota1		100	100,0%
Recent Education	SMA	7	7%
	D3	2	2 %
	S1	18	18,1%
	S2	60	60%
	S3	13	13%
Total Total		100	100,0%

Data processing 2024

3.3 Data Analysis Techniques

For the purpose of assessing regression data, this research used a simple approach. In this research, we want to find a linear connection between Y, the dependent variable, and X, the independent variable. Using this technique, we can determine whether the relationship between the two variables is positive or negative and see how changes in the independent variable (X) will affect the dependent variable (Y). Using basic linear regression analysis, one may determine the extent to which changes in one variable impact the other (Darma, 2021). Here, X and Y are the variables of interest, and we want to examine their linear connection.

4. Results and Discussion

To ensure optimal validity and reliability, this study used SPSS computer software version 27.00 for Windows as a tool to test the overall items used. Through the use of this software, it is expected to verify that all items involved in this study have sufficient validity, which means they are able to accurately measure the variables in question. In addition, reliability testing is also carried out to ensure that these items are consistent and reliable in measuring the concepts studied. Thus, the validity and reliability of the entire item can be ensured according to the needs of this study.

4.1 Research Validity and Reliability

The results of validity testing involving 100 respondents showed that there was a reference value called the r value of the table, which was 0.196. To meet validity requirements, the calculated r value obtained from the test must be greater than the r value of that table. Furthermore, in reliability testing, research is considered reliable if the Cronbach alpha value used as an indicator exceeds 0.60. Thus, the study requires a calculated r-value that exceeds 0.196 for validity, as well as a Cronbach alpha value greater than 0.60 for reliability.

The results of validity and reliability testing in this study can be seen in the table below:

Table 2. Research Validity and Reliability

	Table 2. Research Validity and Reliability						
Variable	Indicators	R Calculate	R Table	Cronbach Alpha	Standard Cronbach Alpha		
	SPR1	0,806					
	SPRI2	0,803					
	SPRI3	0,796					
	SPRI4	0,791					
	SPRI5	0,796					
	SPRI6	0,806					
	SPRI7	0,788					
	SPRI8	0,790					
	SPRI9	0,798					
	SPRI10	0,794					
Workplace	SPRI11	0,797	0.106	0.002	0.60		
Spirituality	SPRI12	0,806	0,196	0,803	0,60		
	SPRI13	0,788					
	SPRI14	0,795					
	SPRI15	0,793					
	SPRI16	0,790					
	SPRI17	0,788					
	SPRI18	0,786					
	SPRI19	0,805					
	SPRI20	0,799					
	SPRI21	0,798					
	SPRI22	0,790					
	KIN1	0,803					
	KIN2	0,810					
	KIN3	0,803					
	KIN4	0,799					
	KIN5	0,804					
	KIN6	0,800					
	KIN7	0,795					
	KIN8	0,797					
Employee	KIN9	0,794	0,196	0,812	0,60		
Performance	KIN10	0,794	0,150	0,012	0,00		
	KIN11	0,791					
	KIN12	0,790					
	KIN13	0,807					
	KIN14	0,812					
	KIN15	0,813					
	KIN16	0,816					
	KIN17	0,816					
	KIN18	0,816					

Data processing 2024

The study's validity and reliability analyses demonstrated that all items significantly related to the concept being evaluated; the computed r-values were greater than the allocated table r-values (0.196). This proves that the validity of every item in this research is adequate. All items demonstrated sufficient reliability according to reliability testing using Cronbach's alpha value, which revealed values higher than the needed standard (0.60). Thus, it is safe to say that the study's items were valid and trustworthy.

Spirituality

Reliability Statistics

Cronbach's Alpha	N of Items
.803	22

Figure 1. Cronbach's Alpha Workplace Spirituality

Performance

Reliability Statistics

Cronbach's Alpha		N of Items
	.812	18

Figure 2. Cronbach's Alpha Employee Performance

Data processing 2024

4.2 Normality Test

The goal of the normalcy test in this investigation is to determine if the research model's variables follow a normal distribution. The analysis was carried out on Windows using SPSS 27.0, the PPlot normal graph technique, and Kolmogorov Smirnov's One-Sample test. The data in this research can be regarded as normally distributed if the test findings demonstrate that the residuals follow a normal distribution at a significance level greater than 5%.

Figure 3 shows the results of the normalcy test, which demonstrates that the data points are spread randomly along diagonal lines. This observation points to a normal distribution for residuals, which are defined as the value difference between the observed and the projected value. The appearance of uniformly dispersed dots in this context shows that the residuals are similarly variable and do not exhibit any notable systematic patterns. The results of this study's residuals are consistent with the normal distribution assumption, a crucial criterion for statistical analysis.

Normal P-P Plot of Regression Standardized Residual

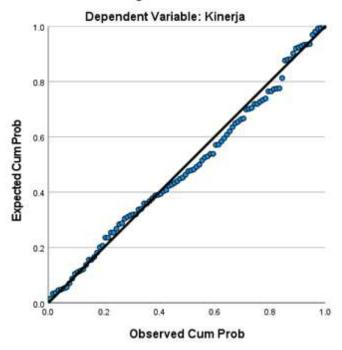


Figure 3. Normality Test Data processing 2024

Table	4.	Normalit	v Test Re	etluz
Iabie	╼.	INCHINALIC	A 162f 1/6	:suits

	<u> </u>					
One-Sample Kolmogorov-Smirnov Test						
	Unstandard					
		ized Residual				
N		100				
Normal Parametersa,b	Mean	0,000000				
	Std.	5,96764297				
	Deviation					
Most Extreme	Absolute	,063				
Differences	Positive	,063				
	Negative	-,035				
Test Statistics		,063				
Asymp. Sig. (2-tailed)	,200 ^{c,d}					
a. Test distribution is Normal.						
b. Calculated from data.						
c. Lilliefors Significance Correction.						
d. This is a lower bound of the true significance.						

Data processing 2024

Table 4 shows that the workplace spirituality variable has a Z-score of 0.063 and a sig-value of 0.200 when it comes to the effect on employee performance. With a sig value higher than 0.05, we may reject H0 and accept H1. This proves that the residuals of the variables measuring the impact of spirituality in the workplace on productivity all adhere to the normal distribution. Consequently, a normal distribution can be inferred from the residuals on the variables of workplace spirituality and employee performance.

4.3 Heteroscedasticity Test

The goal of heteroscedasticity testing in regression models is to look for statistically significant changes in variance between each observation's residuals. If the residual (SRESID) and dependent variable (ZPRED) plots do not follow a regular pattern and lie arbitrarily above and below the Y-axis value of 0, we may infer that the regression model does not exhibit heteroscedasticity.

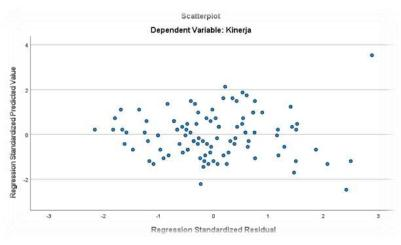


Figure 4. Heteroscedasticity Test Results
Data processing 2024

Figure 4's observations show that the data points are dispersed all over the place on the Y-axis, with no discernible pattern. This proves that the results of this investigation do not exhibit heteroscedasticity.

4.4 Simple Regression Test

To find out how one variable (Performance, Y) affects the other (Workplace Spirituality, X), researchers employ Linear Regression Analysis. Table 4 displays the findings of the analysis and includes the pertinent coefficients.

Table 5. Simple Regression Testing

Coefficientsa							
			Standardiz				
	Unstandardized		ed				
	Coefficients		Coefficients				
Type	В	Std. Error	Beta	t	Sig.		
(Constant)	8,791	5,905		1,489	,140		
Workplace	,451	,077	,509	5,859	,001		
Spirituality							
a. Dependent Variable: Performance							

Data processing 2024

When viewed from the equation, it can be described as follows:

Simple regression equation

Y = b0 + b1X1 + e

Y' = 8.791 + 0.451X1 + 5.905

Information:

Y = Performance

B0 = Constan/reciprocel value

X1 = Workplace Spirituality

b = Regression coefficient,

e = Standard error

The regression equation above can be explained as follows:

The value of the constant, or intercept, is 8.791. Employee Performance (Y') is expected to be 8,791 if Workplace Spirituality (X1) is set to 0.

X1, the workplace spirituality variable, with a regression coefficient of 0.451. This coefficient indicates that there is a 0.451 percent improvement in employee performance for every one unit rise in workplace spirituality. We may also infer that workplace spirituality has a beneficial effect on performance because this coefficient is positive. A value of 5,905 is assigned to the error standard. If we were to use the Workplace Spirituality variable to forecast the value of Employee Performance, the anticipated error would be this number. As the standard error number decreases, it indicates that the regression model is producing more accurate predictions.

4.5 T Test

To find out whether the partially independent components have a significant effect on the dependent variable, we may use the T test. We use the 0.05 threshold to find the significance. The null hypothesis that there is no effect of the independent variable on the dependent variable may be accepted if the significance level is lower than the predetermined cutoff. Here is the data that was generated:

Table 6. T Test

=		Coefficients	a		
	1.000.000.000	tandardized fficients	Standardiz ed Coefficients		
Type	В	Std. Error	Beta	t	Sig.
(Constant)	8,791	5,905		1,489	,140
Workplace Spirituality	,451	,077	,509	5,859	,001
a. Dependent Var	iable: Perform	ance	'		

Data processing 2024

The following is shown by the results of the t-test (partial) statistical test:

In the Coefficientsa table, for the Workplace Spirituality variable (X), there is a t-count value of 5.859 > 1.196, which is more than the table t, and a significance value (Sig.) of 0.001, where $\alpha = 0.05$ and 0.001 < 0.05. This demonstrates the substantial effect of spirituality on productivity at work.

4.6 Test Coefficient of Determination (R2)

In linear regression, the coefficient of determination shows how much of the variance in the dependent variable can be explained by the independent variables. The correlation coefficient (R) or coefficient of determination (R) is a simple way to express the amount of variation in the dependent variable (Y) that can be explained by the independent variable (X) squared. If the coefficient of determination (R2) is 0, then X does not explain any of the variation in Y. The converse is also true: X accounts for all of the variation in Y if R2= 1. See Table 7 for details on the R2 s determination test results:

Table 7. Coefficient of Determination Test

Model Summary ^b						
Туре	R	R Square	Adjusted R Square	Std. Error of the Estimate		
1	.509a	,259	,252	5,99801		
a. Pre	dictors: (0	Constant), V	Vorkplace Spiri	tuality		
b. De	pendent V	ariable: Per	formance			

Data processing 2024

Table 7 shows that the resulting R2 (R Square) value is 0.259. Accordingly, 25.9% of the variance in Performance may be attributed to Workplace Spirituality as an independent variable. Extraneous variables accounted for the remaining 74.1%. The regression analysis also yielded a standard error of estimate value of 5.99801. This defines the margin of error for performance projections, with an average margin of error of 5.99801. As a general rule, a regression model is seen to be better at predicting Y values if the standard error of the estimate is smaller than the standard deviation of the dependent variable (Y).

5. Discussion

The Influence of Workplace Spirituality on Employee Performance

As you can see from the table of coefficients, the variable Workplace Spirituality (X) is very significant, with a value of 0.001. Considering that the degree of significance is 0.05 and the t-count value is 5.859 > 1.196, we may deduce that 0.001 < 0.05. This demonstrates the substantial effect of spirituality on productivity at work.

Today, in an era filled with a wide flow of information, spirituality has become very important as a balancer between individuals and their environment, especially in the work environment where individuals often spend most of their time. Unfortunately, many individuals are affected by materialistic environments, so they ignore spiritual values that should be the main concern in their lives.

This condition can have a negative impact on employee performance, especially on their inner life, which will certainly affect performance. The development of this phenomenon encourages awareness to integrate aspects of individual spirituality with the management of work or work environment through the concept of workplace spirituality, one of which is through this research conducted at Pelita Bangsa University, Cikarang, West Java, Indonesia, with respondents being lecturers and employees on this campus.

Spirituality in the workplace is a relatively new idea, yet it shows promise for boosting productivity. (Sapra and Mathur, 2020; Astakonian et al., 2021). At its foundation, the spiritual paradigm acknowledges that a person's physical, mental, and emotional selves are all actively engaged in their job. Citation: Afsar et al., 2016. People are able to be themselves in the job when they work with enthusiasm and dedication because they discover purpose and meaning in their work. Budiono (2014) claims that when workers are able to open up about their most personal experiences with their jobs, it has a multiplicative effect on productivity, decreasing absenteeism, conflict, and stress.

Although the concept of spirituality in the workplace is still in its infancy, research suggests that it may increase efficiency. References: Sapra and Mathur (2020) and Astakonian et al. (2021). A person's bodily, psychological, and emotional identities are all involved in their work, according to the spiritual paradigm. The source is Afsar et al. (2016). When workers bring their whole selves to their jobs, they find a sense of fulfillment and purpose, which allows them to be themselves on the job. According to Budiono (2014), there is a multiplier effect on productivity, conflict, and stress reduction when employees are able to speak up about their most personal experiences with their professions.

Further research by Mousa (2020) Explains that spirituality in the workplace in an organizational context has a significant relationship with employee performance at various levels. Kumar Research (2022) shows that spirituality in the workplace is an important aspect of increasing work engagement among employees. Some of the research involved include: (Hassan et al., 2016); (Zhenjing et al., 2022); (Pouragha et al., 2021); (Syarif & Fadhli, 2023); (Putri & Yuniawan, 2016); (Jin & Lee, 2020); (Mengko & Sambeka, 2018);.

6. Conclusion

Studying how spirituality in the workplace affects the productivity of faculty and staff at Universitas Pelita Bangsa Cikarang in West Java, Indonesia, is the primary goal of this research. A t-count value of 5.859 > 1.196 and a significance value (Sig.) of 0.001 for the Workplace Spirituality variable (X) in the coefficient table indicate that this study's important findings are supported. The degree of significance (α) is 0.05, meaning that 0.001 < 0.05. It is clear from these findings that Universitas Pelita Bangsa's lecturers and staff benefit greatly from a spiritually healthy work environment, as high morale in the office is associated with higher productivity. Important for the sake of the students' education and the continued production of high-caliber academics from Universitas Pelita Bangsa's faculty and staff. Incorporating spirituality into personal and professional development techniques helps raise awareness of the importance of giving outstanding service to students, which in turn improves lecturers' and employees' overall performance.

The results of this research can be a reference or decision making at Universitas Pelita Bangsa to continue to develop workplace spirituality. The limitation of this study is that it is only on one university, so it cannot compare results with other universities. Recommendations for further research based on the limitations of this study include adding other variables, as well as other objects, as a comparison.

7. Implication

The results of this research are very useful and can contribute to science, especially for universities, by taking models from Pelita Bangsa University, Cikarang, West Java, Indonesia, in paying attention to the importance of workplace spirituality, which plays an important role in improving the performance of lecturers and employees. This research is very useful for University management in improving the performance of lecturers and employees at other universities. With increased performance, it is expected that the teaching and learning process by lecturers to students will increase, and the service of University employees to students will also increase so as to be able to provide excellent educational services.

A limitation of this study is the correlational design that does not allow for cause-and-effect inferences. Further research is needed with experimental approaches or longitudinal studies to understand the causal relationship between workplace spirituality and performance at the University.

Funding: This research received no external funding.

Conflicts of Interest: The authors state there is no conflict of interest.

Publisher's statement and declaration: This research has practical implications for organizational leaders and managers. Promoting an understanding of the importance of spirituality in the workplace and offering resources to help employees practice

it may lead to a happier and more productive work environment overall. The study's correlational design, however, precludes drawing any firm conclusions on cause and effect. The correlation between spirituality on the job and academics and staff productivity necessitates more research that employs experimental or longitudinal methodologies.

ORCID iD

Inayah Wibawanti Orchid: https://orcid.org/0009-0005-7789-4449
Rudy Sutadi Orchid: https://orcid.org/0009-0000-2205-2838

Arneliza Orchid: https://orcid.org/0009-0000-2205-2838

References

- [1] Abdelmegeed, N. A., Ali, B., & Shah, N. (2023). Asia Paci fi c Management Review Predicting employee performance through transactional leadership and entrepreneur's passion among the employees of Pakistan. *Asia Pacific Management Review, 28*(1), 60–68. https://doi.org/10.1016/j.apmrv.2022.03.001
- [2] Abdul Latiff, N. (2021). The Effect of Workplace Spirituality on Employee Performance. Issues and Perspectives in Business and Social Sciences, 1(1), 22–27. https://doi.org/10.33093/ipbss.2021.1.3
- [3] Alefari, M., Almanei, M., &; Salonitis, K. (2020). A System Dynamics Model of Employees' Performance.
- [4] Ali, M., Puah, C.H., Fatima, S., Hashmi, A., & Ashfaq, M. (2022). Student e-learning service quality, satisfaction, commitment and behaviour towards finance courses in COVID-19 pandemic. *International Journal of Educational Management, 36*(6), 892–907. https://doi.org/https://doi.org/10.1108/IJEM-04-2021-0133
- [5] Amankwaah, E. (2023). Social Sciences & Humanities Open Trade Union, collective bargaining, and its effect on membership growth among public university lecturers in Ghana. Social Sciences & Humanities Open, 8(1), 100593. https://doi.org/10.1016/j.ssaho.2023.100593
- [6] Amrutha, V. N., &; Geetha, S. N. (2021). Linking organizational green training and voluntary workplace green behavior: Mediating role of green supporting climate and employees' green satisfaction. *Journal of Cleaner Production*, 290, 125876. https://doi.org/https://doi.org/10.1016/j.jclepro.2021.125876
- [7] Anggreni, P. (2023). Lecturer Certification, Work Motivation and Its Correlation with Lecturer Performance. 6, 176–185.
- [8] Annan-Prah, E. C., Baffoe, F., & Andoh, R. P. K. (2023). People aspect of learning organisation and performance of administrative staff in a public university context. The Learning Organization, 30(5), 590–606. https://doi.org/https://doi.org/10.1108/TLO-12-2022-0162
- [9] Ardiansyah, T., Awaloedin, D. T., Accounting, P. S., &; National, U. (2021). Teapt Leadership Model in Influencing the Performance of Higher Education Lecturers in Indonesia. *Journal of Social and Humanities*, 6, 34–44.
- [10] Arneliza, Wardani, P., Sari, E. A., Yuliani, Y., &; Sutadi, R. (2023). The Influence of Workplace Spirituality on Employee Performance. *Journal Of Psychology And Behavior Studies*, 2022, 76–84. https://doi.org/10.32996/jpbs
- [11] Ashraf, M. A., Tawhid, A. A. M., Masum, A. K. M., Abid, F. B. Al, Ahmed, S. A., & Khan, S. I. (2019). Performance Evaluation of IT Professionals Based on Fuzzy-AHP and DEMATEL Models: Bangladesh Perspective. 2019 22nd International Conference on Computer and Information Technology (ICCIT), 1–5. https://doi.org/10.1109/ICCIT48885.2019.9038482
- [12] Asmawati, A., Anisa, N., &; Annisa, Q. (2022). Student Satisfaction with Administrative and Academic Services at FTK Alaudin Makassar. Edu-Leadership, 1, 141–152.
- [13] Astakoni, I. M. P., Wardita, I. W., Sariani, N. L. P., Wijayanti, N. W., &; Widnyani, N. M. (2021). Individual spirituality and organizational commitment; Proceedings of the National Seminar on Research Results-Denpasar, 187–218.
- [14] Baumann, S. (2022). International Journal of Educational Research Open Research profile clusters among lecturers in non-traditional higher education. An exploratory analysis in the Swiss context. *International Journal of Educational Research* Open, 3(March), 100182. https://doi.org/10.1016/j.ijedro.2022.100182
- [15] Belwalkar, S., Vohra, V., &; Pandey, A. (2018). The relationship between workplace spirituality, job satisfaction and organizational citizenship behaviors an empirical study. In *Social Responsibility Journal* (14, 2). https://doi.org/10.1108/SRJ-05-2016-0096
- [16] Benraïss-Noailles, L., &; Viot, C. (2021). Employer brand equity effects on employees, well-being and loyalty. *Journal of Business Research*, 126, 605–613. https://doi.org/https://doi.org/10.1016/j.jbusres.2020.02.002
- [17] Borishade, T. T., Ogunnaike, O. O., Salau, O., Motilewa, B. D., &; Dirisu, J. I. (2021). Assessing the relationship among service quality, student satisfaction and loyalty: the NIGERIAN higher education experience. Heliyon, 7(7), e07590. https://doi.org/https://doi.org/10.1016/j.heliyon.2021.e07590
- [18] Brouwer, N., Joling, E., &; Kaper, W. (2022). Effect of a person-centred, tailor-made, teaching practice-oriented training programme on continuous professional development of STEM lecturers. *Teaching and Teacher Education*, 119, 103848. https://doi.org/10.1016/j.tate.2022.103848
- [19] Budiono, S. (2014). The Influence of Spirituality in the Workplace on Nurses' Turnover Intention through Organizational Commitment at Unisma Islamic Hospital Malang. *Journal of Management Applications (JAM)*, 12(4), 1–11.
- [20] Darma, B. (2021). Research Statistics Using SPSS (Validity Test, Reliability Test, Simple Linear Regression, Multiple Linear Regression, t Test, F Test, R2). Guepedia.
- [21] Ekosiswoyo, R. (2015). Quality of Service and Student Satisfaction. Journal of Educational Research, 32, 71–80.
- [22] Fanggidae, R. E., Suryana, Y., Efendi, N., &; Hilmiana. (2016). Effect of a Spirituality Workplace on Organizational Commitment. Procedia Social and Behavioral Sciences, 219(December 2015), 639–646. https://doi.org/10.1016/j.sbspro.2016.05.045
- [23] Gatling, A., Kim, J. S., & Milliman, J. (2016). The relationship between workplace spirituality and hospitality supervisors' work attitudes: A self-determination theory perspective. International Journal of Contemporary Hospitality Management, 28(3), 471–489. https://doi.org/10.1108/IJCHM-08-2014-0404

- [24] Gullifor, D. P., Petrenko, O. V, Chandler, J. A., Quade, M. J., &; Rouba, Y. (2023). Employee reactions to perceived CSR: The influence of the ethical environment on OCB engagement and individual performance. *Journal of Business Research*, 161, 113835. https://doi.org/https://doi.org/10.1016/j.jbusres.2023.113835
- [25] Han, E., DeVeaux, C., Hancock, J. T., Ram, N., Harari, G. M., & Bailenson, J. N. (2024). The influence of spatial dimensions of virtual environments on attitudes and nonverbal behaviors during social interactions. *Journal of Environmental Psychology*, 95, 102269. https://doi.org/10.1016/j.jenvp.2024.102269
- [26] Harb, H. K., &; Eyupoglu, S. Z. (2023). The Relationship Between Administrative Empowerment and Organizational Commitment: The Mediating Role of Job Satisfaction Amongst Academic Staff in Higher Education. SAGE Open, December 1–19. https://doi.org/10.1177/21582440231218229
- [27] Harsono, S. (2017). Analysis of Factors affecting Lecturer Performance and Implications on the Welfare of Maritime College Lecturers. 5(1), 14–24.
- [28] Hassan, M., Bin Nadeem, A., & Akhter, A. (2016). Impact of workplace spirituality on job satisfaction: Mediating effect of trust. Cogent Business and Management, 3(1), 1–15. https://doi.org/10.1080/23311975.2016.1189808
- [29] Herlina, G., Cahyani, N., Trihantoyo, S., Education, M., Education, F. I., &; Surabaya, U. N. (2020). The effect of lecturer performance and academic administrative services of education staff on student satisfaction in the Department of Education Management, Faculty of Education, State University of Surabaya. *Journal of Educational Management Inspiration*.
- [30] Jin, J., &; Lee, E. (2020). Effect of Workplace Spirituality on Quality of Work Life of Nurse Cancer Survivors in South Korea. *Asia-Pacific Journal of Oncology Nursing*, 7(4), 346–354. https://doi.org/10.4103/apjon.apjon
- [31] Khusnah, H. (2020). The Influence of Spirituality in the Workplace, Organizational Commitment and Job Satisfaction on Employee Performance. Compartment: *Scientific Journal of Accounting*, 17(1), 17–23. https://doi.org/10.30595/kompartemen.v17i1.2825
- [32] Kumar, S. (2022). Mediating role of Job Involvement between Workplace Spirituality and Work Satisfaction- An Evidence from Indian MSMEs. *Ramanujan International Journal OfBusiness AndResearch*, 7(1), 31–42.
- [33] Lima, E. de S., de Oliveira, U. R., Costa, M. de C., Fernandes, V. A., &; Teodoro, P. (2023). Sustainability in Public Universities through lean evaluation and future improvement for administrative processes. *Journal of Cleaner Production*, 382, 135318. https://doi.org/https://doi.org/10.1016/j.jclepro.2022.135318
- [34] Mengko, S. M. H., & Sambeka, V. L. (2018). The influence of work spirituality on job satisfaction of Manado State Polytechnic lecturers. *Journal of Accountability of Education Management*, 6(1), 76. https://doi.org/10.21831/amp.v6i1.18119
- [35] Mousa, A. E. (2020). The Impact of Workplace Spirituality on Employee Performance: Evidence from Abu Dhabi University. International Business Research, 13(5), 79–94. https://doi.org/10.5539/ibr.v13n5p79
- [36] Muhammad, S., Said, M. I., &; Jam'an, A. (2020). The influence of leadership, organizational commitment, and compensation on the performance of Makassar tourism polytechnic lecturers in implementing the Tri Darma of Higher Education. Competitiveness, 9, 190–199.
- [37] Mukminat, S. S. (2021). The reality of lecturer performance, what is the impact? 1(1), 1–8.
- [38] Nisa, W. I. (2018). The influence of leadership style and work motivation on lecturer performance. Journal of Idaarah, II(2), 155–167.
- [39] Nururrosida, I. (2018). The Influence of Spiritual Working Place on Islamic Work Ethic at Lembaga Zakat Yogyakarta. *Journal of Chemical Information and Modeling*, 110(9), 1689–1699.
- [40] Paais, M., &; Pattiruhu, J. R. (2020). Effect of Motivation, Leadership, and Organizational Culture on Satisfaction and Employee Performance. 7(8), 577–588. https://doi.org/10.13106/jafeb.2020.vol7.no8.577
- [41] Paul, J., &; Pasaribu, K. (2022). Academic Service System Against Student Complaints at Higher Education with the WEB Responsive Design Method. 17(2), 66–73.
- [42] College, D. I., & Private, T. (2018). The performance of permanent lecturers of management clusters in private universities. *Journal of Educational Administration*, 1, 54–64.
- [43] Pouragha, B., Sheikhbardsiri, H., Asgharnezhad, M., Abdolahi, M., Sahebi, A., &; Amiri, H. (2021). Does workplace spirituality enhance motivation of hospitals social workers? The scrutiny in Iran. https://doi.org/10.1177/00207640211023081
- [44] Putri, R. B. P., &; Yuniawan, A. (2016). The influence of workplace spirituality and employee empowerment on employee performance with work motivation (intrinsic) as an intervening variable. *Diponegoro Journal of Management*, 5(3), 1–13. http://ejournal-s1.undip.ac.id/index.php/dbr
- [45] Rachman, S., Zauhar, S., &; Saleh, C. (2019). Workplace Spirituality of Universitas Brawijaya Education Staff (Study at the Faculty of Natural Sciences and Mathematics and the Faculty of Social and Political Sciences). *Journal of Social and Humanities, 17*(4), 171–182. http://www.wacana.ub.ac.id/index.php/wacana/article/view/321
- [46] Ramos-Villagrasa, P., Barrada, J., Fernández-del-Río, E., & Koopmans, L. (2019). Assessing Job Performance Using Brief Self-report Scales: The Case of the *Journal of Work and Organizational Psychology* Assessing Job Performance Using Brief Self-report Scales: The Case of the. *Journal of Work and Organizational Psychology*, 35(3), 195–205.
- [47] Rathee, R., &; Rajain, P. (2020). Workplace Spirituality: A Comparative Study of Various Models. *Jindal Journal of Business Research*, 9(1), 27–40. https://doi.org/10.1177/2278682120908554
- [48] Rosari, T. S., &; Suhartatik, A. (2022). The mediating role of organizational commitment on the relationship of work spirituality and credit union employee performance. 11(1), 30–40. https://doi.org/10.33508/jumma.v11i1.3948
- [49] Sapra, J., &; Mathur, I. (2020). Effect of Dimensions of Workplace Spiritualism: Meaningful Work, Sense of Community, Organizational Values and Compassion with Reference to Job Satisfaction. 1(1), 10–17.
- [50] Saputra, H. (2016). Quality of Student Administration Services at the Faculty of Social and Political Sciences, University of Riau. JOM Fisip, 3(2), 1–11.
- [51] Sari, E. P. (2014). Employee performance at the Office of the Student Academic Administration Bureau (Baak) of Padang State University. Journal of Educational Administration, 2(September 2012), 166–172.
- [52] Sharma, S., &; Taneja, M. (2018). The effect of training on employee performance. *International Journal of Recent Technology and Engineering*, 7, 6–13.

- [53] Shrestha, A. K. (2016). Further Validation of Workplace Spirituality Scale in an Eastern Context. *Journal of Business and Management Research*, 1(1), 1–13. https://doi.org/10.3126/jbmr.v1i1.14547
- [54] Sina, U. I. (2020). Analysis of Student Satisfaction Level with Academic Administration Services of IAIN Kendari Employees. *Journal of Ta'dib*, 23(1), 29–39.
- [55] Sobirin, A. G. J. (2021). The influence of spirituality in the workplace and compensation on employee performance: A study on PT. Ghuroba Madani. UIN Sunan Gunung Djati Bandung.
- [56] Soliman, M., in Virgilio, F., Figueiredo, R., & Sousa, M. J. (2021). The impact of workplace spirituality on lecturers' attitudes in tourism and hospitality higher education institutions. Tourism Management Perspectives, 38, 100826. https://doi.org/https://doi.org/10.1016/j.tmp.2021.100826
- [57] Sugiyono. (2021). Educational Research Methods (3rd Edition). Alphabeta.
- [58] Sun, H., Mulindwa B, G., Bernard P, J. B., &; Chen, T. (2024). Enhancing Employee Green Performance through Green Training: The Mediating Influence of Organizational Green Culture and Work Ethic in the Mining Sector. *Journal of Cleaner Production*, 141105. https://doi.org/https://doi.org/10.1016/j.jclepro.2024.141105
- [59] Sutadi, R., A, &; Wahyuningsih, H. P. (2024). The Influence of Workplace Spirituality on the Performance of Health Workers and Employees at Annisa Hospital Cikarang, Indonesia. *Journal of Psychology and Behavior Studies*, 17–26. https://doi.org/10.32996/jpbs
- [60] Syarif, K., &; Fadhli, M. (2023). Workplace Spirituality with Employee Attachment. Psychopolytan: *Journal of Psychology*, 6(2), 70–79. https://doi.org/10.36341/psi.v6i2.3108
- [61] Tahiri, A., Kovaci, I., Dimoska, T., &; Meha, A. (2022). Impact Of Motivation on Employee Performance in The Hospitality Industry. 23(187), 58–64. https://doi.org/10.47750/QAS/23.187.07
- [62] Tahseen, T., Shah, A., Mahomed, B., & Abd, A. (2022). Heliyon Examining the in fl uence of the pedagogical beliefs on the learning management system usage among university lecturers in the Kurdistan Region of Iraq. Heliyon, 8(January), e09687. https://doi.org/10.1016/j.heliyon.2022.e09687
- [63] Taman, A., Sukirno, Sari, A. R., Ngadirin, S., &; Pustikaningsih, A. (2013). Analysis of Service Quality on Student Satisfaction at the Faculty of Economics, Yogyakarta State University. *Nominal Journal*, II, 99–111.
- [64] Tsai, H.-Y. (2023). Do you feel like being proactive day? How Daily Cyberloafing Influences Creativity and Proactive Behavior: The Moderating Roles of Work Environment. Computers in Human Behavior, 138, 107470. https://doi.org/https://doi.org/10.1016/j.chb.2022.107470
- [65] Revelation. (2018). The Influence Of Job Satisfaction And Work Experience On Lecturer Performance Of Pamulang University. *Scientific Journal of Reflection: Economic, Accounting, Management and Bussines, 1*(2), 1–10.
- [66] Wijaya, M. I. (2018). The Effect of Workplace Spirituality on Employee Performance Mediated by Work Motivation at PT. Bank Muamalat Indonesia.
- [67] Zhenjing, G., Chupradit, S., Ku, K. Y., & Nassani, A. A. (2022). Impact of Employees' Workplace Environment on Employees' Performance: A Multi-Mediation Model. 10(May). https://doi.org/10.3389/fpubh.2022.890400